Rate of Change

Currency	Last Price	1 day			5 days		30 days		90 days	
USD - IDR	9103	51	0.6	%	-0.1	%	-0.6	%	0.9	%

Commodity										
Nikel	32450	400	1.2	%	2.5	%	-0.5	%	-13.7	%
Timah	16500	-240	-1.4	%	1.2	%	8.2	%	18.3	%
Emas	791.5	-5.1 *	-0.6	% *	0.8	%	8.2	%	21.8	%
Minyak	93.5	3.1 *	3.4	% *	3.3	%	12.2	%	34.4	%
CPO	2930	50	1.7	%	8.2	%	14.0	%	24.8	%

Index										
DJIA	13567.9	-362.1	-2.6	%	-0.8	%	-1.4	%	1.7	%
N225	16554.0	-316.4	-1.9	%	0.3	%	1.1	%	-8.5	%
HSI	31492.9	140.3	0.4	%	5.5	%	28.0	%	43.2	%
STI	3803.6	-2.1	-0.1	%	2.6	%	7.1	%	8.5	%
IHSG	2704.7	61.2	2.3	%	4.2	%	21.7	%	25.7	%

last update: 2-Nov -07 , 7:50AM *morning to t -2 closing

USD-Rupiah

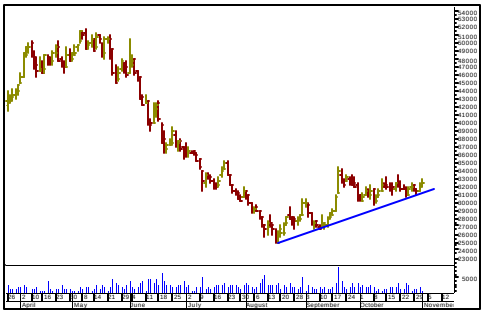

Nikel

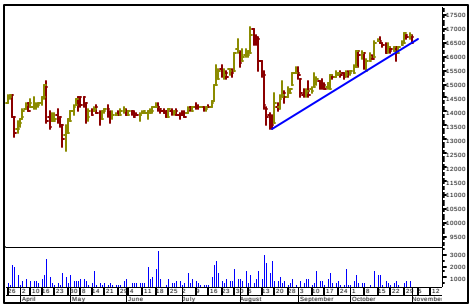

Timah

Emas

Minyak mentah

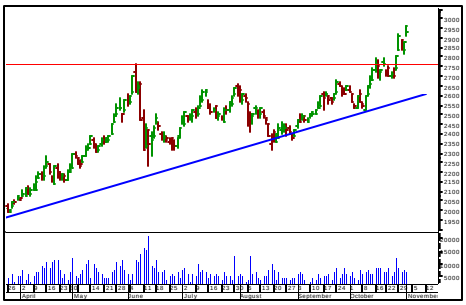

CPO

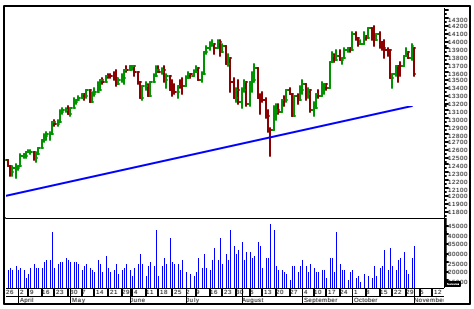

DJIA

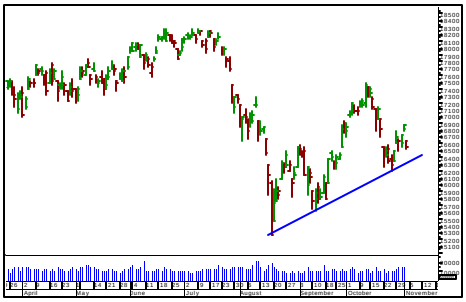

N225

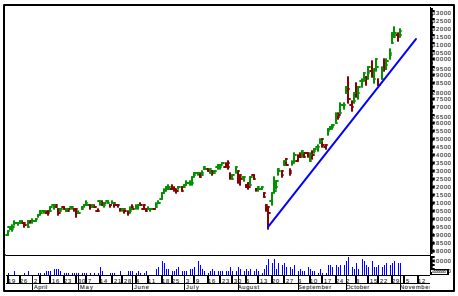

HSI

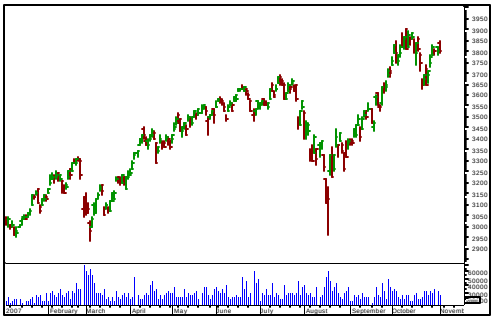

STI

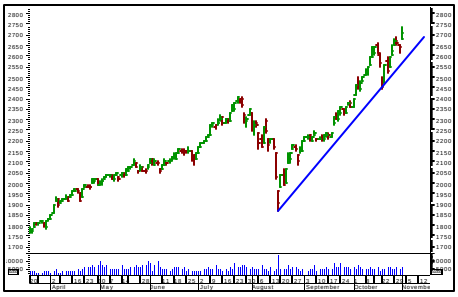

IHSG

IHSG Intraday

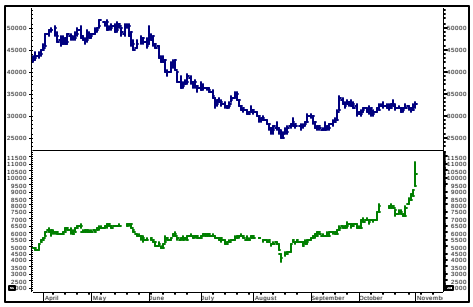

Nickel – INCO

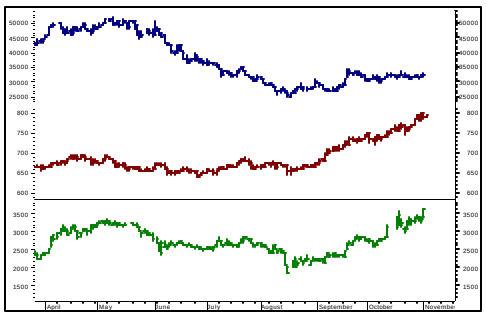

Nickel Gold ANTM

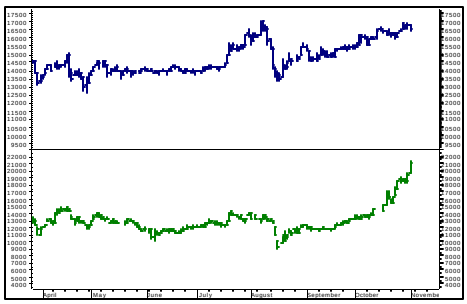

Tin - TINS

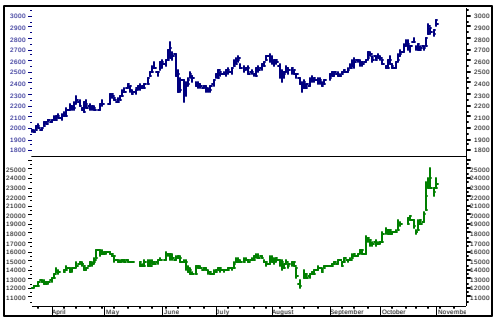

CPO - AALI

Disclaimer

This document is based on information obtained from sources which we believe to be reliable but we do not represent that it is accurate or complete.

Neither the information nor the opinion expressed herein constitutes, or is to be construed as an offer or the solicitation of a n offer to sell or buy securities referred to herein.

Opinions and estimates constitute our judgment at the date of the document and may change without notice.

This document is for the information of clients only and must not be copied, reproduced or made available to others.

© Sarijaya Permana Securities - 2007